

Deck Designer Specification Kit For

TimberTech

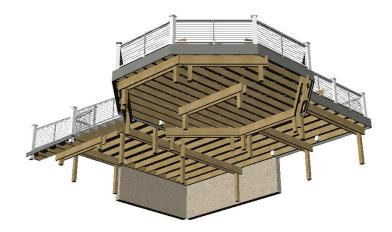




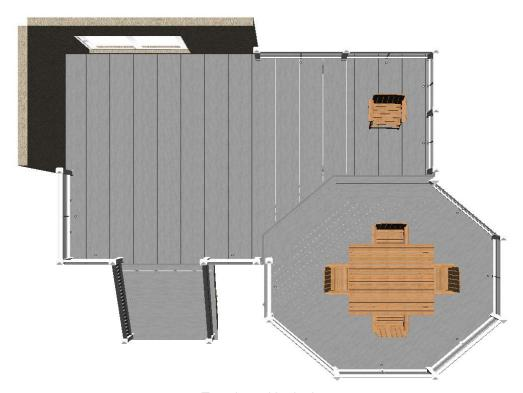
Deck layout diagram



Top view without planks



Bottom view with planks

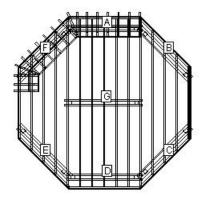


Top view with planks





Permit Page: Level 1



LOAD AND SUPPORT:

Your deck will support a 49 PSF live load. Posts have 36" below ground support.

DECK AND POST HEIGHT:

You selected a height of 36" from the top of the decking to the ground level. The top of the deck support posts will therefore be 27" above ground level.

Joists:

Set joists on top of beams, 16"; center to center.

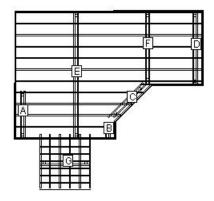
Stress Anavsis: Level 1

	313. ECVCI 1
Joist Deflection	150
Joist Bending	59
Joist Shear	117
Joist Compression	117
Beam Deflection	1140
Beam Bending	156
Beam Shear	108
Post Stability	320





Permit Page: Level 2



LOAD AND SUPPORT:

Your deck will support a 54 PSF live load. Posts have 36" below ground support.

DECK AND POST HEIGHT:

You selected a height of 57" from the top of the decking to the ground level. The top of the deck support posts will therefore be 48" above ground level.

Joists:

Set joists on top of beams, 16"; center to center.

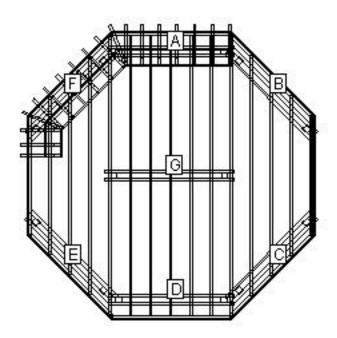
Stress Anavsis: Level 2

	JOIG. ECVCI E
Joist Deflection	255
Joist Bending	77
Joist Shear	111
Joist Compression	111
Beam Deflection	307
Beam Bending	76
Beam Shear	64
Post Stability	121





Beam Layout Level 1

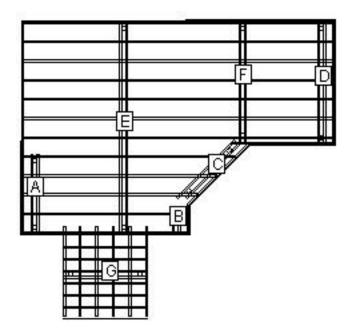


BEAM LABEL	BEAM LENGTH	POST COUNT	POST SPACING
A	6' 2 1/4"	2	5' 3"
В	6'	2	4' 9"
С	6'	2	4' 9"
D	6' 2 1/4"	2	5' 3"
E	6'	2	4' 9"
F	6'	2	4' 9"
G	6' 6"	2	5' 6 1/2"





Beam Layout Level 2

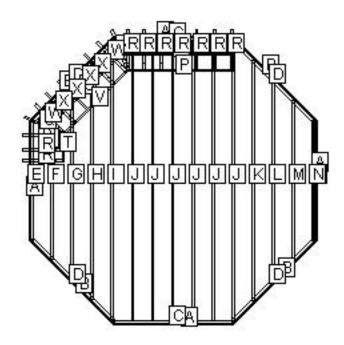


BEAM LABEL	BEAM LENGTH	POST COUNT	POST SPACING
A	5' 7"	2	4' 7 1/2"
В	1' 7"	1	0
С	5' 3"	2	4'
D	8' 7 1/4"	2	7' 7 3/4"
E	14' 10 1/4"	3	6' 11 1/2"
F	8' 5 1/4"	2	7' 5 3/4"
G	5' 10"	2	4' 10 1/2"





Materials Cut List: Level 1



LABEL	NAME	QTY	LENGTH	BEVELS	LABEL	NAME	QTY	LENGTH	BEVELS
Α	Cladding	4	6'	23, 23	M	Internal Joist	1	7' 11 1/2"	45, 45
В	Cladding	4	5' 10 3/4"	23, 23	N	Internal Joist	1	5' 11 1/2"	0, 0
С	Header	2	5' 11 1/4"	0, 0	0	Riser	1	5' 8"	23, 0
D	Header	4	5' 10"	0, 0	Р	Riser	1	5' 3 3/4"	23, 0
E	Rim Joist	2	5' 11 1/4"	0, 0	Q	Stringer	2	2' 2 1/4"	0, 0
F	Internal Joist	1	7' 10"	45, 45	R	Stringer	10	2' 1"	0, 0
G	Internal Joist	1	9' 10"	45, 45	S	Riser	1	1' 9"	0, 23
Н	Internal Joist	1	11' 10"	45, 45	Т	Riser	1	1' 4 3/4"	0, 23
1	Internal Joist	1	13' 10"	45, 45	U	Riser	1	5' 2 1/2"	23, 23
J	Internal Joist	6	13' 11 1/4"	0, 0	V	Riser	1	4' 6 1/4"	23, 23
K	Internal Joist	1	11' 11 1/2"	45, 45	W	Stringer	2	2' 1"	0, 0
L	Internal Joist	1	9' 11 1/2"	45, 45	Χ	Stringer	4	2' 1"	0, 0

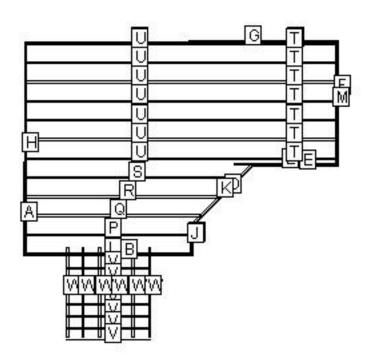
Cut Angles: L=Left, R=Right, F=Front, S=Side

www.TimberTech.com
Page 7





Materials Cut List: Level 2



LABEL	NAME	QTY	LENGTH	BEVELS	LABEL	NAME	QTY	LENGTH	BEVELS
Α	Cladding	1	6' 6"	0, 45	M	Header	1	8' 4 1/4"	0, 0
В	Cladding	1	11' 10"	45, 45	N	Rim Joist	1	6' 5 1/4"	0, 0
С	Cladding	1	2' 1 1/4"	45, 23	0	Rim Joist	1	15' 5"	0, 0
D	Cladding	1	5' 11 1/2"	23, 23	Р	Internal Joist	1	11' 5 1/4"	0, 0
E	Cladding	1	6' 1/4"	23, 45	Q	Internal Joist	1	12' 1 3/4"	0, 45
F	Cladding	1	8' 9"	45, 45	R	Internal Joist	1	13' 5 3/4"	0, 45
G	Cladding	1	10' 6"	45, 0	S	Internal Joist	1	14' 9 3/4"	0, 45
Н	Header	1	14' 7 1/4"	0, 0	Т	Internal Joist	7	6' 3 1/2"	0, 0
1	Rim Joist	1	11' 8 1/4"	0, 0	U	Internal Joist	7	15' 3 3/4"	0, 0
J	Header	1	1' 11"	0, 0	V	Riser	7	5' 10"	0, 0
K	Header	1	5' 11 1/2"	0, 0	W	Pre Cut Stringer	6	7' 1"	0, 0
L	Rim Joist	1	7' 2 1/4"	0, 0					

Cut Angles: L=Left, R=Right, F=Front, S=Side

www.TimberTech.com
Page 8





Component Descriptions

These recommendations are for railing with a 4" gap from deck surface to the bottom of the bottom rail. Always refer to your local building codes to determine if other requirements must be met. Canadian requirements may vary.

TimberTech RadianceRail and AZEK Black and White rail sections are available in 10 ft. sections. See your local TimberTech or AZEK Dealer for more information.

Lumber Materials

COMPONENT	QTY	DESCRIPTION	WOOD TYPE
Internal Joist	9	2X8X14 Treated	TREATED
Beam	15	2X10X8 Treated	TREATED
Railing Post	2	4X4X8 Treated	TREATED
Railing Post	3	4X4X18 Treated	TREATED
Railing Section	7	TimberTech 6' RadianceRail Custom Rail Pack - White - 6'	TIMBERTECH
Baluster	15	TT/AZEK CableRail 36" Intermediate Baluster [1 9-hole baluster, 1 intermediate base plate, 1 #10x2" pan head screw, 3 #10x1" flat head screws] - Silver	TIMBERTECH
Cladding	9	TimberTechEarthwood Evolutions® Terrain Collection Fascia Board, 12" wide - Stone Ash - 12'	TIMBERTECH
Decking	85	TimberTech TwinFinish® Deck Plank, Square Shouldered - Gray - 16'	TIMBERTECH
Header	6	2X8X18 Treated	TREATED
Rim Joist	4	2X8X12 Treated	TREATED
Internal Joist	12	2X8X8 Treated	TREATED
Internal Joist	3	2X8X10 Treated	TREATED
Post	17	4X4X8 Treated	TREATED
Riser	7	TimberTech Earthwood Evolutions® Terrain Collection Riser Board, 7 1/4" wide - Stone Ash - 12'	TIMBERTECH
Internal Joist	10	2X8X16 Treated	TREATED
Beam	4	2X10X10 Treated	TREATED
Beam	2	2X10X16 Treated	TREATED
Pre Cut Stringer	12	4-Step Treated Stair Stringer	TREATED
Railing Section	5	TimberTech 8' RadianceRail Custom Rail Pack - White - 8'	TIMBERTECH
Beam	1	2X10X18 Treated	TREATED
Beam	1	2X10X12 Treated	TREATED
Railing Section	3	TT/AZEK CableRail 36" Stair Intermediate Baluster [1 angled 9-hole baluster, 1 intermediate base plate, 1 #10x2" pan head screw, 3 #10x1 flat head screws] - Silver	TIMBERTECH



TimberTech

DECK DESIGNER

To find a TimberTech Dealer or Contractor in your area, please go to www.timbertech.com





Other Materials

Qty	Description
7	TT/AZEK CableRail 100' Stainless Steel Cable - Stainless - 100'
8	1 LB. 10D Hot-Dip Galvanized Nail
2	1LB. 16D Galvanized Common Nail
11	2x6-8" Triple Zinc Right Skewed Joist Hanger SKH26R-TZ
8	2x6-8" Triple Zinc Left Skewed Joist Hanger SKH26L-TZ
3	1 LB. 10D X1 1/2" Nail
31	2x8-10" Triple Zinc Joist Hanger JUS28-TZ
5	5" Triple Zinc Angle Clip MP5-TZ
4	1LB. 8D Galvanized Common Nail
3	1 LB. 1-1/2" Joist Hanger Nail
80	Triple Zinc Rafter Tie RT7-TZ
28	Anchor Bolt AB128
28	4X4 Triple Zinc Deck Post Anchor PA44E-TZ
44	80 L.B. Basic Concrete Mix
2	40 LB. Basic Concrete Mix
2	10 LB. Basic Concrete Mix
21	8" X 48" Concrete Form Tube
448	1/2 Galvanized Flat Washer
9	1/2 Galvanized Hex Nut
224	1/2 X 8" Galvanized Carriage Bolt
24	7" Triple Zinc Angle Clip AC7-TZ
38	4X4 Triple Zinc Deck Post Tie SDPT7-TZ
1	1 LB. 8X3" Philips Head Stainless Deck Screws
19	TimberTech 5" Post Skirt - White
76	3/8 Galvanized Hex Nut
152	3/8 Galvanized Flat Washer
76	3/8 X 8" Galvanized Carriage Bolt
19	TimberTech 5" x 5" Post Sleeve - White - 42"
19	TimberTech 5" Post Cap - White
1	TT/AZEK CableRail Cable Cutters
1	TT/AZEK CableRail Accessory Kit [Quick-Connect release tool, lacing needle, hanger bolt installation tool] -
17	TT/AZEK CableRail 36" Hardware Kit [9 Quick-Connect fittings, 9 Quick Connect Swivel fittings, 18 hanger bolts, 9 lock nuts] - Stainless
15	TT/AZEK LED In Deck Light (8 Packs of 4 per Unit) - Architectural Bronze
1	TT/AZEK Decklites Dimmer
2	TT/AZEK 100' wire 16/2
1	TT/AZEK Transformer - 12 Volt 150 W
6	TimberTech Cortex - 100 LF TwinFinish® Gray - Gray

www.TimberTech.com





DECK DESIGNER

Qty	Description
2	TimberTech TOPLoc Fascia Pack Stone Ash - Stone Ash
40	1/2 X 6" Galvanized Lag Screw
5	7" Triple Zinc Angle Clip AC7-TZ
2	THR128-HDG Threaded Rod
4	DTB-TZ Deck Tie Bracket
1	TT/AZEK CableRail Protector Sleeves [Pack of 20] - Stainless
8	2 Pieces of Joist Material Nailed to Each Joist Splice







LEGAL DISCLAIMER: The suggested design is a construction guide and is NOT a finished building plan. It is your responsibility to verify its accuracy, completeness, suitability for your particular site conditions, and compliance with local building codes and practices. Please consult your local building codes for requirements for deck lighting, railing, and stairs.

AZEK Building Products and its affiliates assume no responsibility for any damages, including direct or consequential, personal injuries suffered, or property or economic losses incurred as a result of the information published within this Deck Design, AZEK Building Products and its affiliate websites or Deck Design Detail Report. Before beginning any project, review the instructions carefully. We cannot anticipate all of your working conditions or the characteristics of your materials and tools. For your safety, you should consider your own skill level and use caution, care and good judgment when following the instructions. If you have doubts, concerns or questions, consult local experts, architects, soil engineers or building authorities. Because local zoning and building codes and regulations vary greatly, you should ALWAYS CHECK WITH LOCAL AUTHORITIES TO ENSURE THAT YOUR PROJECT COMPLIES WITH ALL APPLICABLE CODES AND REGULATIONS. Always read and observe instructions and safety precautions provided by any tool or equipment manufacturer, and follow all accepted safety procedures.

You are responsible for ensuring that all measurements are correct. Due to the size, shape, location or other considerations, your design may require supporting structures, such as knee braces and bridging between joists and posts and are not included on the materials list and other information provided. YOU ARE RESPONSIBLE FOR ENSURING THAT YOUR DESIGN IS SAFE AND STRUCTURALLY SOUND FOR ITS SIZE, LOCATION AND ANTICIPATED USE. You are also responsible for verifying that the design and any substitutions or modifications you make meet all local building codes and regulations.

AZEK Building Products and its affiliates assume no liability or responsibility for your design, construction or use of any product supplied by AZEK Building Products.

YOU ASSUME TOTAL RESPONSIBILITY AND RISK FOR YOUR USE OF THE AZEK BUILDING PRODUCTS DESIGN, THE AZEK BUILDING PRODUCTS WEBSITE AND SUPPLIED DECK DESIGN DETAIL REPORT. AZEK BUILDING PRODUCTS PROVIDES THIS WEB-BASED TOOL, ALL INFORMATION, PRODUCTS, AND SERVICES "AS IS" AND DOES NOT MAKE EXPRESS OR IMPLIED WARRANTIES, REPRESENTATIONS, OR ENDORSEMENTS OF ANY KIND WHATSOEVER (INCLUDING WITHOUT LIMITATION, THE IMPLIED WARRANTIES OF MERCHANTABILITY OR FITNESS FOR A PARTICULAR PURPOSE).