





Deck Designer Specification Kit For

# **TimberTech**






# **Deck layout diagram**





Top view without planks

Bottom view with planks

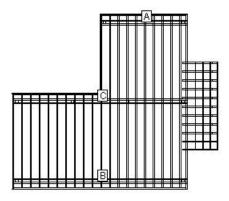


Top view with planks





Permit Page: Level 1



### **LOAD AND SUPPORT:**

Your deck will support a 50 PSF live load. Posts have 36" below ground support.

### **DECK AND POST HEIGHT:**

You selected a height of 36" from the top of the decking to the ground level. The top of the deck support posts will therefore be 27" above ground level.

### Joists:

Set joists on top of beams, 12"; center to center.

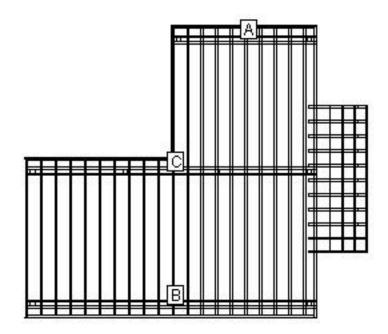
Stress Anavsis: Level 1

Stress Analysis: Level 1				
Joist Deflection	243			
Joist Bending	82			
Joist Shear	134			
Joist Compression	134			
Beam Deflection	154			
Beam Bending	60			
Beam Shear	62			
Post Stability	113			





# **Beam Layout Level 1**

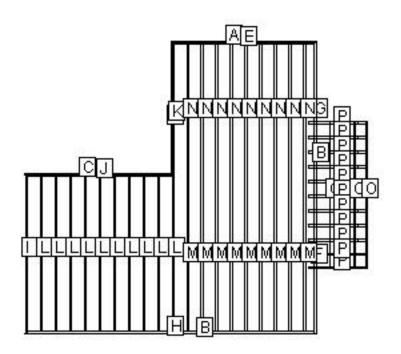


BEAM LABEL	BEAM LENGTH	POST COUNT	POST SPACING
A	9' 10 1/4"	2	8' 10 3/4"
В	19' 10 1/4"	3	9' 5 1/2"
С	19' 10 1/4"	4	6' 3 1/2"





## **Materials Cut List: Level 1**



LABEL	NAME	QTY	LENGTH	BEVELS	LABEL	NAME	QTY	LENGTH	BEVELS
Α	Cladding	1	10'	45, 45	I	Rim Joist	1	10' 10 1/4"	0, 0
В	Cladding	2	20'	45, 45	J	Header	1	10'	0, 0
С	Cladding	1	10' 1"	45, 45	K	Rim Joist	1	10' 2 3/4"	0, 0
D	Cladding	1	9' 1"	45, 45	L	Internal Joist	10	10' 7 1/4"	0, 0
Е	Header	1	9' 7 1/4"	0, 0	М	Internal Joist	9	9' 10 1/2"	0, 0
F	Rim Joist	1	10' 1/4"	0, 0	N	Internal Joist	9	9' 8 3/4"	0, 0
G	Rim Joist	1	9' 10"	0, 0	0	Riser	4	10'	0, 0
Н	Header	1	19' 7 1/4"	0, 0	Р	Pre Cut Stringer	11	4' 2"	0, 0

Cut Angles: L=Left, R=Right, F=Front, S=Side





### **Component Descriptions**

These recommendations are for railing with a 4" gap from deck surface to the bottom of the bottom rail. Always refer to your local building codes to determine if other requirements must be met. Canadian requirements may vary.

TimberTech RadianceRail and AZEK Black and White rail sections are available in 10 ft. sections. See your local TimberTech or AZEK Dealer for more information.

### **Lumber Materials**

COMPONENT	QTY	DESCRIPTION	<b>WOOD TYPE</b>
Internal Joist	21	2X8X10 Treated	TREATED
Rim Joist	14	2X8X12 Treated	TREATED
Beam	6	2X10X10 Treated	TREATED
Beam	2	2X10X8 Treated	TREATED
Beam	2	2X10X14 Treated	TREATED
Pre Cut Stringer	11	4-Step Treated Stair Stringer	TREATED
Railing Post	1	4X4X8 Treated	TREATED
Railing Post	2	4X4X18 Treated	TREATED
Railing Section	6	TimberTech 6' RadianceRail Custom Rail Pack - Kona® - 6'	TIMBERTECH
Railing Section	3	TimberTech 8' RadianceRail Custom Rail Pack - Kona® - 8'	TIMBERTECH
Railing Section	7	TT/AZEK 31" Round Aluminum Baluster - Black - 31"	TIMBERTECH
Cladding	7	TimberTech Earthwood Evolutions® Legacy Fascia Board - Pecan - 12'	TIMBERTECH
Decking	34	TimberTech ReliaBoard® Deck Plank, Square Shouldered - Cedar - 20'	TIMBERTECH
Header	1	2X8X18 Treated	TREATED
Post	3	4X4X8 Treated	TREATED
Riser	4	TimberTech Earthwood Evolutions® Legacy Riser Board - Pecan - 12'	TIMBERTECH
Stair Step	8	TimberTech ReliaBoard® Deck Plank, Square Shouldered - Cedar - 12'	TIMBERTECH
Railing Section	2	TT/AZEK 31" Round Aluminum Stair Baluster - Black - 31"	TIMBERTECH

To find a TimberTech Dealer or Contractor in your area, please go to www.timbertech.com





## **Other Materials**

Qty	Description
3	1 LB. 10D X1 1/2" Nail
1	5 LB. 10D Hot-Dip Galvanized Nail
38	2x8-10" Triple Zinc Joist Hanger JUS28-TZ
5	7" Triple Zinc Angle Clip AC7-TZ
3	1LB. 8D Galvanized Common Nail
3	1 LB. 1-1/2" Joist Hanger Nail
54	Triple Zinc Rafter Tie RT7-TZ
9	Anchor Bolt AB128
9	4X4 Triple Zinc Deck Post Anchor PA44E-TZ
14	80 L.B. Basic Concrete Mix
1	40 LB. Basic Concrete Mix
1	10 LB. Basic Concrete Mix
7	8" X 48" Concrete Form Tube
144	1/2 Galvanized Flat Washer
3	1/2 Galvanized Hex Nut
72	1/2 X 8" Galvanized Carriage Bolt
11	7" Triple Zinc Angle Clip AC7-TZ
22	4X4 Triple Zinc Deck Post Tie SDPT7-TZ
1	1 LB. 8X3" Philips Head Stainless Deck Screws
11	TimberTech 5" Post Skirt - Kona®
44	3/8 Galvanized Hex Nut
88	3/8 Galvanized Flat Washer
44	3/8 X 8" Galvanized Carriage Bolt
11	TimberTech 5" x 5" Post Sleeve - Kona® - 42"
11	TimberTech 5" Post Cap - Kona®
10	2 Pieces of Joist Material Nailed to Each Joist Splice
1	TT/AZEK Transformer - 12 Volt 150 W
1	TT/AZEK Decklites Dimmer
1	TT/AZEK 100' wire 16/2
16	TT/AZEK LED Riser Light - Architectural Bronze
2	TimberTech TOPLoc 100 Sq. Ft. Pack Cedar - Cedar
1	TimberTech TOPLoc Stainless Steel 3" - 85 Sq. Ft. Pack Cedar - Cedar
1	TimberTech TOPLoc Fascia Bit
2	TimberTech TOPLoc Fascia Pack Teak - Teak
22	1/2 X 6" Galvanized Lag Screw







LEGAL DISCLAIMER: The suggested design is a construction guide and is NOT a finished building plan. It is your responsibility to verify its accuracy, completeness, suitability for your particular site conditions, and compliance with local building codes and practices. Please consult your local building codes for requirements for deck lighting, railing, and stairs.

AZEK Building Products and its affiliates assume no responsibility for any damages, including direct or consequential, personal injuries suffered, or property or economic losses incurred as a result of the information published within this Deck Design, AZEK Building Products and its affiliate websites or Deck Design Detail Report. Before beginning any project, review the instructions carefully. We cannot anticipate all of your working conditions or the characteristics of your materials and tools. For your safety, you should consider your own skill level and use caution, care and good judgment when following the instructions. If you have doubts, concerns or questions, consult local experts, architects, soil engineers or building authorities. Because local zoning and building codes and regulations vary greatly, you should ALWAYS CHECK WITH LOCAL AUTHORITIES TO ENSURE THAT YOUR PROJECT COMPLIES WITH ALL APPLICABLE CODES AND REGULATIONS. Always read and observe instructions and safety precautions provided by any tool or equipment manufacturer, and follow all accepted safety procedures.

You are responsible for ensuring that all measurements are correct. Due to the size, shape, location or other considerations, your design may require supporting structures, such as knee braces and bridging between joists and posts and are not included on the materials list and other information provided. YOU ARE RESPONSIBLE FOR ENSURING THAT YOUR DESIGN IS SAFE AND STRUCTURALLY SOUND FOR ITS SIZE, LOCATION AND ANTICIPATED USE. You are also responsible for verifying that the design and any substitutions or modifications you make meet all local building codes and regulations.

AZEK Building Products and its affiliates assume no liability or responsibility for your design, construction or use of any product supplied by AZEK Building Products.

YOU ASSUME TOTAL RESPONSIBILITY AND RISK FOR YOUR USE OF THE AZEK BUILDING PRODUCTS DESIGN, THE AZEK BUILDING PRODUCTS WEBSITE AND SUPPLIED DECK DESIGN DETAIL REPORT. AZEK BUILDING PRODUCTS PROVIDES THIS WEB-BASED TOOL, ALL INFORMATION, PRODUCTS, AND SERVICES "AS IS" AND DOES NOT MAKE EXPRESS OR IMPLIED WARRANTIES, REPRESENTATIONS, OR ENDORSEMENTS OF ANY KIND WHATSOEVER (INCLUDING WITHOUT LIMITATION, THE IMPLIED WARRANTIES OF MERCHANTABILITY OR FITNESS FOR A PARTICULAR PURPOSE).